

ASEAN International Labour Migration Statistics (ILMS) data-base

Data collection and sharing by ASEAN Member States For Better Migration Policies

Regional Workshop on Strengthening the collection and use of international migration data in the context of the 2030 Agenda for Sustainable Development

Organised by UNDESA and UNESCAP 5-8 February, 2019 Bangkok, Thailand



The ILMS Database in ASEAN was created in order to:

- 1. Provide an openly-available, relevant and comprehensive information source to enable evidence-based policy-making on international & regional labour migration
- 2. Map the existing data sources countries collect; including their quality, scope, completeness, comparability and possible weaknesses that can be strengthened through capacity building
- It follows the ILO STATS indicator set and guidelines. It is owned by ASEAN MS and supported by the Governments of Canada and Australia as part of the ILO TRIANGLE project.

The development process of ILMS in ASEAN



- Consulted countries on their available sources through the '<u>Labour Migration Statistics</u> <u>Information Survey</u>' (March 2013):
 - Found out the extent and sources of the available data
 - Found out the indicators already being collected at country-level
 - Found out the key users of the data and the present needs and priorities
- Consulted on several drafts of the data collection pilot questionnaire, its core tables and definitions (August-October 2013)
- Held Technical Meeting with national constituents from ASEAN to validate and finalise the tables used (November 2013)

The data collection of ILMS in ASEAN



- The ILMQ Pilot was **distributed as an Excel file** for easier navigation:
 - As far as possible, some of the cells in the tables were already filled out, based on the existing official publications to reduce the burden on constituents
- The ILMQ Pilot was launched on **11 November 2013**
- The final ILMS Database published in February 2014
- A **focal specialist** in each country was responsible for the collection:
 - They became part of the Network of ILMS Specialists that the ILO can contact on matters of expertise in labour migration statistics
 - ***** Their names and organizations were **accredited in the published ILMS Database**
 - They were instructed to use the data produced in informing policies within their own countries and shaping future reports on international labour migration

The current status of ILMS in ASEAN



- 6 rounds of collection has been conducted so far: 2013, 2014, 2015, 2016, 2017 and 2018
- Each data set is collected for the previous year
- Available at:

www.ilo.org/ilostat/faces/home/statisticaldata

http://apmigration.ilo.org/asean-labour-migration-statistics

Two reports about the ASEAN regional collection currently accompany this database:

Guide on developing an international labour migration statistics database in ASEAN: Towards more effective data collection and sharing

www.ilo.org/asia/whatwedo/publications/WCMS_374212/lang--en/index.htm

Analytical report on the international labour migration statistics database in ASEAN: Improving data collection for evidence-based policy-making

www.ilo.org/asia/whatwedo/publications/WCMS_431613/lang--en/index.htm

Main type of data sources of ILMS in ASEAN





The ILMS in ASEAN questionnaire (2013-2018)

MODULE A: International migrant stock

- 1. **Resident population** by sex, age and by labour market status, *total and migrants*
- 2. Working-age population by sex and education, total and migrants (ISCED 2011)
- 3. **Migrants** by country of origin
- 4. **Employed migrants** by country of origin
- 5. **Employed persons** by economic activity, *total and migrants* (ISIC, Rev.4)
- 6. **Employed persons** by occupation, *total and migrants* (ISCO-08)
- 7. **Employed persons** by sex and status in employment, *total and migrants* (ICSE-93)
- 8. Average monthly wages by sex, total and migrants

MODULE B: International migrant flow

- 9. Inflows of migrants by sex and country of origin
- 10. Inflows of working-age migrants by sex and education (ISCED 2011)
- 11. Inflows of employed migrants by economic activity (ISIC, Rev.4)
- 12. Inflows of employed migrants by occupation (ISCO-08)

MODULE C: Nationals abroad

- 13. Stock of nationals abroad by sex and by country of residence
- 14. Outflows of nationals by sex and by country of destination
- 15. Outflows of nationals for employment by sex and country of destination
- 16. Outflows of nationals for employment by education (ISCED 2011)
- 17. Outflows of nationals for employment by economic activity (ISIC, Rev.4)
- 18. Outflows of nationals for employment by occupation (ISCO-08)
- 19. Inflow of return migrants by sex and previous country of residence



Deployment of migrant workers from ASEAN in 2017



Countries of origin	Total Deployment (2017)	Deployment to ASEAN		Average Annual Deployment (2012-2017)		Deployment of Women Migrant Workers	Average Annual Deployment of Women
		Total	%	Global	ASEAN	(2017)	(2012-2017) (%)
Cambodia	96 338	88 074	92	50 713	42 242	38 198	38.1
Indonesia	261 820	109 020	42	368 109	152 200	183 561	58.7
Myanmar	161 897	152 622	95	100 515	94 338	63 857	29.4
Philippines	1 430 842*	203 249*	14.2	1 445 062**	233 285**	N/A	N/A
Thailand	115 215	19 360	17	121 847	20 072	25 096	19.5
Vietnam	134 751	1 551	1.2	108 519	9 051	53 340	36.3
Lao PDR	49 386	N/A	N/A	32 776	N/A	26 410	51.4

*Data available till 2014

**Data calculated from 2012-2014

Note: N/A indicates data not available

Source: National Administrative Records International Labour Migration Statistic (ILMS) – ILO, 2018

Employment of migrant workers in ASEAN destination countries



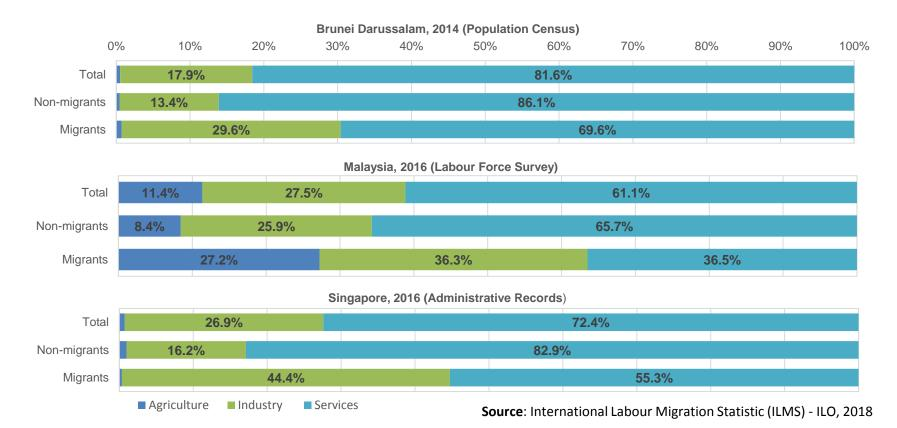
ASEAN Member State	Migrant Workers Stock			
ASEAN MEMber State	Total	% from ASEAN	% of women	
Brunei Darussalam (2014)	52 161	79.5	35.8	
Malaysia (2017)*	1 797 377	50.4	29.1	
Singapore (2017)**	1 368 000	N/A	N/A	
Thailand (2017)	2 062 807	91.2	N/A	

Note: N/A indicates data not available

Source: National Administrative Records International Labour Migration Statistic (ILMS) – ILO, 2018

Employment by economic activity in selected ASEAN Member States

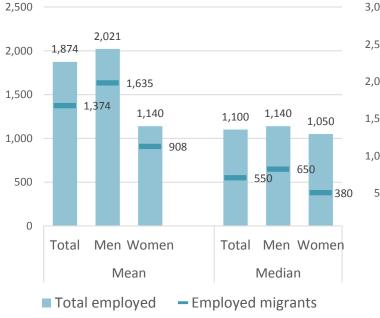




Average and median monthly wages in selected ASEAN Member States



Brunei Darussalam, 2014 (Population Census) (BND)



Malaysia, 2017 (Labour Force Survey) (RM)

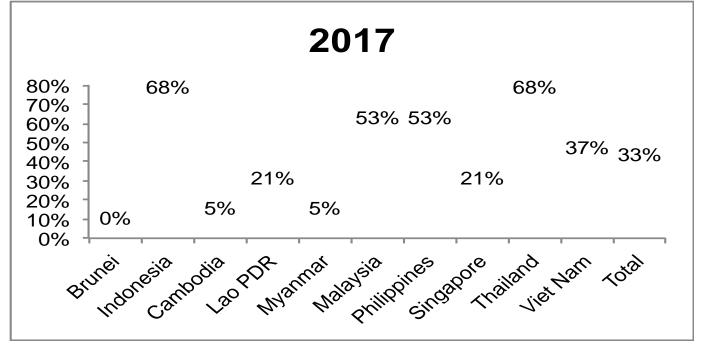


Source: International Labour Migration Statistic (ILMS) – ILO, 2018

Progress and areas for improvement/capacity building



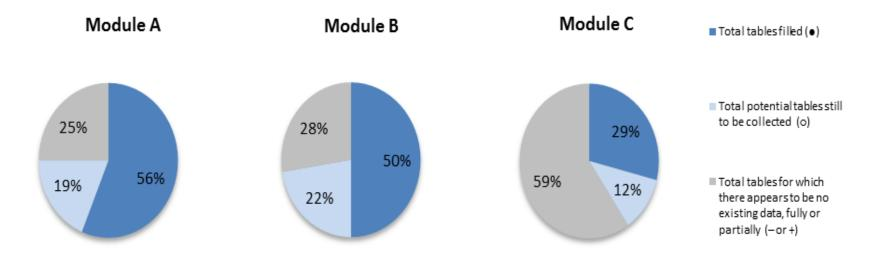
Number of tables updated during the ILMS 5th round of data collection by ASEAN member states



Source: International Labour Migration Statistic (ILMS) - ILO, 2017

Progress and areas for improvement/capacity building





Source: International Labour Migration Statistic (ILMS) - ILO, 2017



- In July 2018, ILO Statistical Department's (ILOSTAT) re-started collection of ILMS at global level supported by KOSTAT
- ILMS database was initially created in 1998 by ILOSTAT, EURSTAT, UNSD and UNECE, and regularly updated to include data from 94 countries until 2006
- Labour Migration in Asia ADBI-OECD-ILO annual collection
- > APEC baseline study
- ILO South Asia report on ILMS

ILOSTAT ILMS questionnaire (2018)

SOCIAL JUSTICE

1. Country of birth International migrant stock

- Sources
- Population by sex, age and place of birth (Persons)
- Working-age population by sex, age, labour force status and place of birth
- Working-age population by sex, education and place of birth (Persons)
- Foreign-born population by sex and country of birth (Persons)
- Employed foreign-born persons by sex and country of birth (Persons)
- Employment by sex, economic activity and place of birth (Persons)
- Employment by sex, occupation and place of birth (Persons)
- Employment by sex, status in employment and place of birth (Persons)
- Mean nominal monthly earnings of employees by sex and place of birth (Local currency) International migrant flow
- Sources
- Inflow of foreign-born population by sex and country of birth (Persons)
- Inflow of foreign-born working-age population by sex and education (Persons)
- Inflow of foreign-born employed persons by sex and economic activity (Persons)
- Inflow of foreign-born employed persons by sex and occupation (Persons)

ILOSTAT ILMS questionnaire (2018)

2. Country of citizenship

International migrant stock

- Sources
- **Population** by sex, age and citizenship (Persons)
- Working-age population by sex, age, labour force status, and citizenship (Persons)
- Working-age population by sex, education and citizenship (Persons)
- Non-citizen population by sex and country of citizenship (Persons)
- Employed non-citizens by sex and country of citizenship (Persons)
- Employment by sex, economic activity and citizenship (Persons)
- Employment by sex, occupation and citizenship (Persons)
- Employment by sex, status in employment and citizenship (Persons)
- Mean nominal monthly earnings of employees by sex and citizenship (Local currency) International migrant flow
- Sources
- Inflow of non-citizens by sex and country of citizenship (Persons)
- Inflow of non-citizens of working age by sex and education (Persons)
- Inflow of employed non-citizens by sex and economic activity (Persons)
- Inflow of employed non-citizens by sex and occupation (Persons)



ILOSTAT ILMS questionnaire (2018)



3. Country of citizenship

Nationals Abroad

- Sources
- Stock of nationals abroad by sex and country of residence (Persons)
- Inflow of nationals returned from abroad by sex and country of previous residence (Persons)
- Outflow of nationals by sex and country of destination (Persons)
- Outflow of nationals for employment by sex and country of destination (Persons)
- Outflow of nationals for employment by sex and education (Persons)
- Outflow of nationals for employment by sex and economic activity (Persons)
- Outflow of nationals for employment by sex and occupation (Persons)





Thank you

Nilim Baruah

Senior Migration Specialist DWT / Regional Office for Asia and the Pacific, ILO <u>baruah@ilo.org</u>

